

Available online at www.sciencedirect.com



ZOOLOGY

Zoology 110 (2007) 298-307

www.elsevier.de/zool

# When genes meet nomenclature: Tortoise phylogeny and the shifting generic concepts of *Testudo* and *Geochelone*

Uwe Fritz<sup>a,\*</sup>, Olaf R.P. Bininda-Emonds<sup>b</sup>

<sup>a</sup>Museum of Zoology, Natural History State Collections Dresden, A.B. Meyer Building, D-01109 Dresden, Germany <sup>b</sup>Institut für Spezielle Zoologie und Evolutionsbiologie mit Phyletischem Museum, Friedrich-Schiller-Universität Jena, Erbertstrasse 1, D-07743 Jena, Germany

Received 14 December 2006; received in revised form 8 February 2007; accepted 9 February 2007

### Abstract

We used a five-gene data set (mtDNA: 12S rRNA, 16S rRNA, cyt-b; nDNA: Cmos, Rag2) comprising approximately two-thirds of all extant testudinid species and, for the first time, including all five Testudo species to investigate the question of whether all western Palaearctic testudinids are monophyletic. Further, we examined whether the recently suggested allocation of the African Geochelone pardalis in the otherwise exclusively South African genus Psammobates and of the Malagasy G. vniphora in the monotypic genus Angonoka is justified in the face of considerable morphological evidence against such placements. Our phylogenetic analyses do not support the paraphyly and generic break-up of *Testudo*, as suggested by previous papers using a smaller taxon sampling and mtDNA data only. We propose a continued usage of the generic name Testudo for all five western Palaearctic tortoise species. Within Testudo, two monophyletic subclades are present, one containing T. hermanni + T. horsfieldii, and the other comprising (T. kleinmanni + T. marginata) + T. graeca. Nomenclaturally, we demonstrate that Eurotestudo Lapparent de Broin et al., 2006, which was recently erected with the type species T. hermanni, is an objective junior synonym of Chersine Merrem, 1820 and Medaestia Wussow, 1916. Recognition of a monotypic genus Angonoka for G. yniphora is unwarranted according to both our re-analysis of sequence data and morphological data. Acknowledging the strong morphological similarity between G. yniphora and G. radiata, we suggest placing both species into the genus Astrochelys. Although sequence data for only one of the three Psammobates species was available for analysis, there is currently no cause to challenge the monophyly of this genus as established on the basis of morphological evidence. Thus, we hypothesize that G. pardalis is sister to a monophyletic Psammobates. In light of the clear morphological gap between G. pardalis and Psammobates species, the recognition of a distinct genus Stigmochelys for the former seems justified.

© 2007 Elsevier GmbH. All rights reserved.

Keywords: Testudines; Astrochelys; Geochelone; Stigmochelys; Testudo

### Introduction

\*Corresponding author. Tel.: +493518926325.

Although chelonians are a small (less than 300 species; Ernst et al. 2000) and well-researched group, their taxonomy and systematics remain far from being well-understood. The genus *Testudo* Linnaeus, 1758 and

E-mail address: uwe.fritz@snsd.smwk.sachsen.de (U. Fritz).

<sup>0944-2006/\$ -</sup> see front matter  $\odot$  2007 Elsevier GmbH. All rights reserved. doi:10.1016/j.zool.2007.02.003

the family Testudinidae serve as cogent examples. Testudo was erected by Linnaeus (1758) to contain all chelonian species known to him, and was confined thereafter to true tortoises (e.g., Fitzinger 1826; Boulenger 1889; Siebenrock 1909; Williams 1952; Mertens and Wermuth 1955), thereby comprising the majority of the approximately 50 species (Ernst et al. 2000) currently constituting the family Testudinidae. The influential revision by Loveridge and Williams (1957) further restricted *Testudo* to only the five western Palaearctic tortoise species (T. graeca, T. hermanni, T. horsfieldii, T. kleinmanni, T. marainata), with the remaining species from other zoogeographic regions being assigned to distinct genera; many large-sized tropical tortoises were transferred into the genus Geochelone. A few years later, Khozatsky and Młynarski (1966) proposed another new genus, Agrionemys, for the Central Asiatic species T. horsfieldii. The generic distinctness of T. horsfieldii was accepted by a small number of authorities only (e.g., Chkhikvadze 1983, 1989; Obst 1985; Parham et al. 2006); most continued to treat it as a species of Testudo (e.g., Wermuth and Mertens 1977; Bour 1980; Crumly 1985; Ernst et al. 2000; Fritz and Cheylan 2001; Fritz et al. 2005, 2006, 2007; Le et al. 2006). A few palaeontological investigations transferred the extant northern Mediterranean T. hermanni into either Aarionemvs (Gmira 1993a, b, 1995) or Protestudo Chkhikvadze, 1970 (Chkhikvadze 1983), the latter of which also includes several extinct species. Lapparent de Broin et al. (2006) described a new genus, Eurotestudo, to include some fossil species, the extant T. hermanni and two additional extant species, "Testudo boettgeri" and "Testudo hercegovinensis" that are typically viewed as being conspecific with T. hermanni (e.g., Fritz et al. 2006).

Although molecular genetic methods have proven to be a powerful tool for revealing phylogeography and species borders within Testudo (Fritz et al. 2005, 2006, 2007; Široký and Fritz 2007), they have at the same time considerably increased the number of contradicting phylogenetic hypotheses. For instance, 12S rRNA data proposed Testudo as being paraphyletic with respect to certain tropical testudinids (Indotestudo elongata, perhaps also Geochelone carbonaria, G. denticulata, G. pardalis, G. sulcata; van der Kuyl et al. 2002). Based on sequence data of the complete mitochondrial genome, however, Parham et al. (2006) did not support a paraphyletic Testudo with respect to G. pardalis; other Geochelone species were not studied. Instead, Parham et al. (2006) found, with weak statistical support, T. hermanni + T. horsfieldii to be the sister-group of a clade comprising the African Malacochersus tornieri and Indotestudo elongata+I. forstenii from Southeast Asia, whereas T. graeca + (T. kleinmanni + T. marginata) were strongly supported as the sister-group to all other species. By contrast, a third investigation (Le et al.

2006) of all extant testudinid genera using three mitochondrial (12S rRNA, 16S rRNA, cyt-b) and two nuclear genes (Cmos, Rag2) found *T. horsfieldii* + (*T. kleinmanni* + *T. graeca*) to be monophyletic, with *M. tornieri* and *Indotestudo* forming the sister-taxa, either as successive sister-taxa or as a monophyletic clade. Unfortunately, *T. hermanni* and *T. marginata* were not studied.

In the present study, we expand the five-gene dataset of Le et al. (2006) to include sequence information for the two Testudo species (T. hermanni, T. marginata) that were lacking in that study, with the goal of answering several outstanding points of contention within the genus. First, we examine whether or not the five western Palaearctic testudinids are monophyletic. Second, and more specifically, we address the question of whether or not T. hermanni, one of the best known and most frequently cited tortoise species of the world, should be placed in a distinct genus. Finally, we examine whether or not the suggestions of Le et al. (2006) to place the African Geochelone pardalis in the otherwise exclusively South African genus Psammobates, and G. yniphora in the monotypic genus Angonoka is justified in the face of considerable morphological evidence against such placements.

#### Material and methods

We supplemented the Le et al. (2006) five-gene molecular data set (12S rRNA, 16S rRNA, Cmos, cytb, Rag2) with homologous sequence data for Testudo hermanni and T. marginata. For the latter two species, we used two previously published cyt-b sequences (accession numbers AJ888319, AM230515; Fritz et al. 2005, 2006) and produced the other sequences (accession numbers AM491031-AM491038) in-house at the Museum of Zoology, Dresden using an ABI 3130 sequencer and the primers and lab procedures of Le et al. (2006). All five gene sequences derive from a single individual each of T. hermanni and T. marginata. Accession numbers for all sequences used from Le et al. (2006) are listed in that paper. The 12S rRNA sequence (accession number AF175336) labelled by Le et al. (2006) as being for Geochelone chilensis was removed from our analysis since it was originally described as coming from G. denticulata (van der Kuyl et al. 2002) and therefore is of uncertain provenance.

Alignments for each gene were obtained using either MUSCLE (Edgar 2004) for both 12S and 16S rRNA or transAlign (Bininda-Emonds 2005) in combination with ClustalW (Thompson et al. 1994) for the remaining, protein-coding genes, and improved by eye where necessary. None of the genes possessed any extremely hypervariable regions or other regions of questionable alignment. The final alignment comprised 3393 bp, of

Gene	Aligned length	Number of characters (bp)		
		Constant	Informative	Uninformative
12S rRNA	411	255	116	40
16S rRNA	586	383	154	49
Cmos	602	492	61	49
Cyt-b	1140	527	479	134
Rag2	654	564	44	46
Supermatrix	3393	2221	854	318

 Table 1.
 Sequence lengths for each gene

which 2221 were constant across all taxa and 854 were parsimony informative (Table 1).

For the phylogenetic analyses, the individual data sets were concatenated into a single supermatrix (sensu Sanderson et al. 1998) and analyzed using a variety of methods: unweighted maximum parsimony (MP), the distance-based methods neighbour joining (NJ) and minimum evolution (ME), and the likelihood-based methods maximum likelihood (ML) and Bayesian analysis (BA). MP analyses were performed using PAUP\* v4.0b10 (Swofford 2002) using a heuristic search strategy with a random-addition sequence, 10,000 replicates, steepest descent turned on, and a maximum of 10,000 equally optimal trees being saved. Both NJ and ME analyses also used PAUP\* using GTR distances with a gamma correction. The latter model was chosen on the basis of MrAIC + PHYML (Guindon and Gascuel 2003; Nylander 2004) indicating a GTR + I + G model being optimal for the supermatrix. ME analyses used a heuristic search strategy with steepest descent turned on and a maximum of 10,000 equally optimal trees being saved. ML analyses used the default search parameters in RAxML VI-HPC v2.2.0 (Stamatakis 2006) with 25 replicates. A GTR+G model was assumed for the data, with the model parameters being allowed to vary independently for each gene. Support for the resulting topologies in each case was obtained using the bootstrap (Felsenstein 1981) with 1000 replicates and search parameters matching those for the optimality search. The only exception for the latter was for the MP analyses, where only 100 randomaddition replicates were used within each bootstrap replicate. The resulting bootstrap values for the optimal solutions (or consensus thereof when numerous equally optimal solutions were obtained) were placed on the appropriate tree using the Perl script BootStrip. BA used MrBayes v3.1.2 (Ronquist and Huelsenbeck 2003). Analogous to the ML analyses, a GTR+I+G model was applied across the data set, but with parameters being able to vary between the different genes. Searches employed a MCMC algorithm with four chains that were run for 100,00,000 generations with the first 5,000,000 generations being discarded as burn-in. Trees

were sampled every 5000 generations to derive the final tree and estimates of the posterior probabilities. In all cases, trees were rooted using an outgroup comprising *Deirochelys reticularia*, *Glyptemys insculpta*, *Rhinoclemmys melanosterna* and *Rhinoclemmys nasuta*; these taxa have been removed from all trees presented in Fig. 1 for clarity.

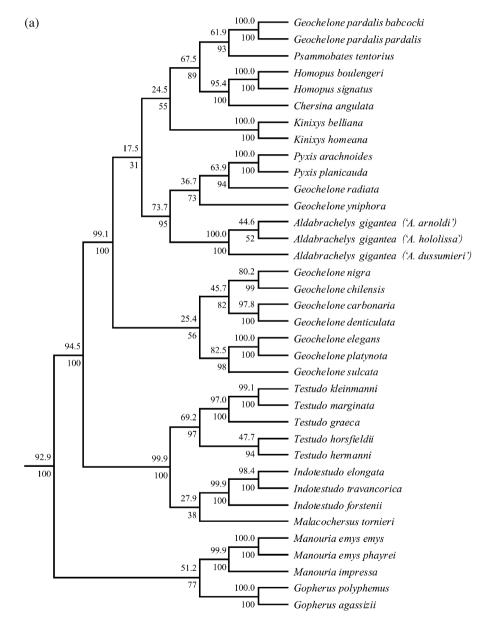
The final data matrix and all inferred phylogenetic trees (including outgroup taxa) are freely available from TreeBASE (Sanderson et al. 1994; www.treebase.org) under the study accession number S1712 and matrix accession number M3100. For space considerations, the NJ and ME trees are only available on TreeBASE.

### Results

Our expanded data set of all western Palaearctic tortoise species did not alter the general framework established by Le et al. (2006). Differences are limited largely to the positions of the monotypic African genus *Malacochersus*, the three Asiatic *Indotestudo* species, and the Malagasy *Geochelone yniphora*. The polyphyly of *Geochelone sensu lato* is well-supported under all of our phylogenetic analyses, suggesting that the taxonomic revision proposed by Le et al. (2006) is generally appropriate.

All tree-building methods reveal *Malacochersus*, *Indotestudo* and the western Palaearctic *Testudo* species to be a monophyletic clade with bootstrap or posterior probability values of 99/0.99 or greater. Relationships within this clade, however, differ between the different methods. The only strongly supported clades are that of *Indotestudo* species and (*Testudo kleinmanni+T. marginata*)+*T. graeca*. Both distance-based analyses hold *Malacochersus* to be the sister-taxon of a weakly supported clade containing *Indotestudo* and *Testudo* (bootstrap values of 34 and 48 for ME and NJ, respectively); MP, ML and BA suggest instead a sistergroup relationship between a weakly supported clade comprising *Malacochersus*+*Indotestudo* and a moderately supported clade containing all *Testudo* species (Figs. 1a–c). The monophyly of (T. kleinmanni+ T. marginata) + T. graeca is well-supported by each of the three latter methods; this clade is sister to a weakly (MP) to moderately well-supported clade (ML, BA) of T. hermanni and T. horsfieldii.

The phylogenetic resolution of our strict consensus of 774 equally parsimonious trees is much worse than that found by Le et al. (2006); many taxa appear in an unresolved comb (strict consensus available from Tree-BASE only; see also percentages in Fig. 1a). In contrast to the MP analysis of Le et al. (2006), *Geochelone* yniphora is not sister to a clade containing the other Malagasy species (*Pyxis* spp. and *G. radiata*) and the Indian Ocean giant tortoises (*Aldabrachelys gigantea*) in our MP analysis. A 50% majority rule consensus, however, reveals *G. yniphora* as being sister to the weakly supported clade of *G. radiata* + (*Pyxis arachnoides* + *P. planicauda*); this purely Malagasy clade, in turn, constitutes the sister-group of the Indian Ocean *A. gigantea*. The branching pattern in the ME and NJ trees perfectly



**Fig. 1.** Phylogenetic relationships within Testudinidae as revealed by analysis of a multigene data set using (a) MP, (b) ML, and (c) BA. For all trees, support values for each clade (MP and ML, bootstrap; BA, posterior probabilities) are given. The MP tree is a majority-rule consensus of 774 equally parsimonious trees; the frequency of occurrence for each clade appears below its respective node. Branch lengths for the ML and BA trees are proportional to the mean number of substitutions per site; branch lengths for the MP tree is a mP tree are arbitrary. Species names applied to *Aldabrachelys gigantea* sequences by Le et al. (2006) are presented in brackets (for usage of the name *A. gigantea*, see Frazier 2006a, b).

(b)

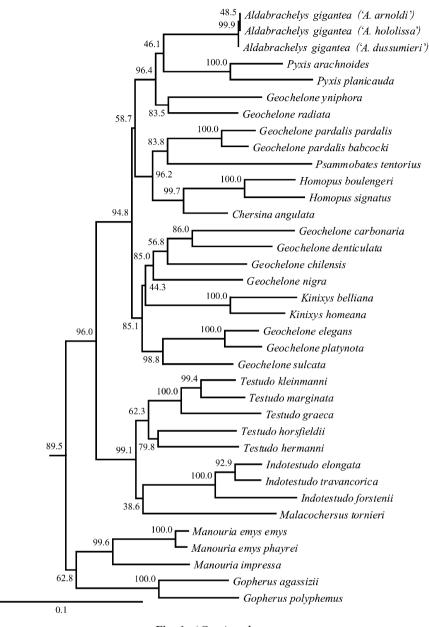


Fig. 1. (Continued)

matches the tree topology of the MP tree presented by Le et al. (2006) in that *G. yniphora* is basal to all other Malagasy taxa plus *A. gigantea*; however, the monophyly of the clade comprising (*G. radiata* + (*P. arachnoides* + *P. planicauda*)) + *A. gigantea* is decidedly weak (ME: 49; NJ: 62). The remaining phylogenetic analyses place *G. yniphora* consistently and with high support (ML: 84, BA: 1.0) as the sister-taxon of *G. radiata*.

The 50% majority rule MP consensus tree as well as all other tree-building methods all indicate *Psammobates tentorius* to be the sister-taxon of the two *G. pardalis* subspecies, statistical support for this *Psammobates* + *G. pardalis* clade is weak (ME: 66; MP: 62; NJ: 66) to high (ML: 84; BA: 1.0).

### Discussion

## Are western Palaearctic tortoises monophyletic and which generic name(s) should be applied?

Our results, based on sequence data for three mitochondrial and two nuclear genes of approximately two-thirds of all extant testudinid species and all five *Testudo* species, do not support the paraphyly of *Testudo*, as suggested by previous papers using a smaller taxon-sampling and mtDNA data only (van der Kuyl et al. 2002; Parham et al. 2006). The recognition of a distinct genus for *T. hermanni* (*Eurotestudo*), as suggested by Lapparent de Broin et al. (2006) is therefore



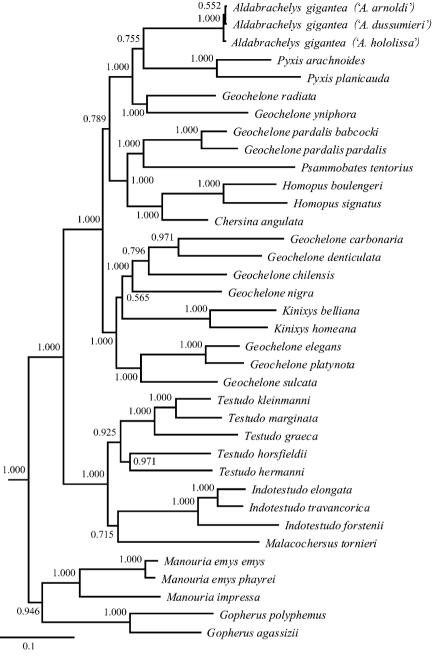


Fig. 1. (Continued)

not warranted on this basis. Moreover, *T. hermanni* clearly clusters with *T. horsfieldii*, with these two species constituting the sister-group of the other three western Palaearctic tortoise species. Therefore, if any nomenclatural distinction is to be made, we recommend treating the two former species as the distinct subgenus *Agrionemys* to avoid unnecessary name changes.

In support of erecting the new genus *Eurotestudo* (type species: *T. hermanni* Gmelin, 1789) in the face of two older names being available (*Chersine* Merrem, 1820 and *Medaestia* Wussow, 1916), Lapparent de Broin

et al. (2006) claim that these latter names were based on the type species *T. graeca* Linnaeus, 1758 and, therefore, cannot be applied to *T. hermanni*. In so doing, Lapparent de Broin et al. (2006) have unfortunately added a further chapter to the complicated and confusing nomenclatural history of *Testudo*. The name *T. graeca* was misapplied for decades after its description by Linnaeus (1758) by virtually all subsequent authors (e.g., Schoepff 1792–1801; Hermann 1804; Merrem 1820; Fitzinger 1826; Gray 1844, 1870; Strauch 1862; Schreiber 1875; Lortet 1887; Boulenger 1889; Siebenrock 1909), who used this name for the species now known as T. hermanni Gmelin, 1789. It was not until the early 20th century that Siebenrock (1913) and Flower (1925, 1926) recognized this error. Whereas Siebenrock (1913) hesitated to change the long-established usage of the name T. graeca, Flower (1925, 1926) pointed out that the name T. graeca has to be applied to the species previously known under the name of T. ibera Pallas, 1814 and that T. hermanni Gmelin, 1789, a name treated for more than a century as junior synonym of T. graeca Linnaeus, 1758, has to be used for what was known before as T. araeca. While later authors followed Flower's proposal, this situation still continues to cause major confusion and mixing-up of data for these two tortoise species, both of which are among the most frequently cited chelonian species of the world (e.g., in the years 2000 to 2005 inclusive, T. hermanni and T. graeca were mentioned in 121 and 102 publications, respectively, according to Zoological Record). As regards the names Chersine Merrem, 1820 and Medaestia Wussow, 1916, it is obvious from the period when they were proposed that they were based on the misapplication of the name T. graeca Linnaeus, 1758 and that actually T. hermanni was meant. In accordance with article 69.2.4 of the International Code of Zoological Nomenclature (ICZN 1999), both Lindholm (1929) and Mertens (1949) recognized and explicitly referred to this misapplication when they designated T. hermanni as the type species of Chersine and Medaestia, respectively. Consequently, T. hermanni is the valid type species of either name, rendering Eurotestudo Lapparent de Broin et al., 2006 an objective junior synonym of both.

### A monotypic genus for *Geochelone yniphora* and should *G. pardalis* be placed into *Psammobates*?

Our re-analysis of the data of Le et al. (2006) generally corroborates their generic revision of *Geochelone sensu lato*, which is clearly polyphyletic. Therefore, we agree that the genus *Geochelone* Fitzinger, 1835 (type species: *G. elegans*) should be restricted to *G. elegans*, *G. platynota* (both from southern Asia) and *G. sulcata* (Africa). We further agree that all the South American *Geochelone* species (*G. carbonaria*, *G. chilensis*, *G. denticulata*, *G. nigra*) should be placed into the genus *Chelonoidis* Fitzinger, 1835 (type species: *C. carbonaria*).

However, we disagree with the assignment of the African *G. pardalis* to *Psammobates* (South Africa) in light of the generic arrangement proposed by Le et al. (2006) for the Malagasy–Indian Ocean tortoises *Aldabrachelys, Geochelone* and *Pyxis*. In each case, morphologically extremely divergent tortoises are involved. For instance, *G. pardalis* is a large-sized African tortoise, reaching a maximum shell length of approximately

70 cm, whereas the genus *Psammobates sensu stricto* comprises three small, exclusively South African species with a shell length of only approximately 15 cm (Ernst et al. 2000). A similar range of distinct size classes is present in the Malagasy-Indian Ocean taxa. The Indian Ocean genus Aldabrachelys comprises dark-coloured giant tortoises that represent only a single extant species (Austin et al. 2003; Palkovacs et al. 2003; Frazier 2006a, b), although the existence of up to three distinct species was recently claimed (Bour 1982; Gerlach and Canning 1998; Gerlach 2004). These giant tortoises are characterized by an unusual skull morphology (Bour 1982) and reach approximately 120 cm in shell length and more than 300 kg in weight. By contrast, the Malagasy species are much smaller and brightly coloured: G. radiata and G. vniphora are medium-sized with a highly domed shell (maximum shell length approx. 45 cm) and Pyxis arachnoides and P. planicauda are small tortoises with an elongated shell (maximum shell length approx. 15 cm; Ernst et al. 2000).

Yet, while Le et al. (2006) lump G. pardalis with Psammobates, they argue explicitly that similar morphological differences justify the recognition of distinct genera for the Indian Ocean and Malagasy tortoises. Aldabrachelys is retained for the Indian Ocean species and Pyxis for P. arachnoides and P. planicauda, with the Malagasy tortoises G. radiata and G. yniphora being placed into two distinct, monotypic genera (Astrochelys Gray, 1873 and the newly erected genus Angonoka Le et al., 2006, respectively). Although we agree with Le et al. (2006) that G. pardalis, G. radiata and G. yniphora should be removed from Geochelone, the justification for monotypic genera for the latter two species seems weak according to both our re-analysis of sequence data and morphological data. In agreement with the longappreciated strong morphological similarity between G. vniphora and G. radiata, which prompted suggestions early in the 20th century that both are conspecific (Siebenrock 1909), both species appear as strongly supported sister-taxa in the BA and ML analyses (support values of 1.0 and 84, respectively). Under the other tree-building methods, the sister-group relationship between G. *yniphora* and other Malagasy or Indian Ocean plus Malagasy taxa is at best weakly supported. Therefore, to avoid two monotypic genera that are at best weakly supported, we suggest placing both G. radiata and G. yniphora into Astrochelys and treating Angonoka Le et al., 2006 (type species: A. yniphora) as a subjective junior synonym of Astrochelys Gray, 1873 (type species: A. radiata).

Although sequence data for only one of the three highly protected *Psammobates* species were available for analysis, there is currently no evidence to challenge the monophyly of this genus as established on the basis of morphological characters (Loveridge and Williams 1957). Thus, we hypothesize that *G. pardalis* is sister to

a monophyletic *Psammobates*. In light of the clear morphological gap between *G. pardalis* and *Psammobates* spp., the recognition of a distinct genus for the former seems justified. Gerlach (2001) suggested placing *G. pardalis* into the genus *Stigmochelys* Gray, 1873 (type species: *S. pardalis*) based on morphological evidence and we concur that this nomenclatural arrangement provides the best current compromise of morphological distinctness and phylogenetic relatedness.

### Conclusions

Using a five-gene data set consisting of three mitochondrial (12S rRNA, 16S rRNA, cyt-*b*) and two nuclear genes (Cmos, Rag2) and, for the first time, including all five western Palaearctic testudinid species, our phylogenetic analyses agree with the general findings of Le et al. (2006) that *Geochelone* is paraphyletic and should be split into several smaller units (Table 2). Our data further provide evidence for the monophyly of the

**Table 2.** Recommended nomenclature for extant genera and species of Testudinidae, including taxa that have gone extinct in historical times

Aldabrachelys Loveridge & Williams, 1957 †Aldabrachelys abrupta (Grandidier, 1868) Aldabrachelys gigantea (Schweigger, 1812) †Aldabrachelys grandidieri (Vaillant, 1885)

Astrochelys Gray, 1873 Astrochelys radiata (Shaw, 1802) Astrochelys yniphora (Vaillant, 1885)

Chelonoidis Fitzinger, 1835 Chelonoidis carbonaria (Spix, 1824) Chelonoidis chilensis (Gray, 1870) Chelonoidis denticulata (Linnaeus, 1766) Chelonoidis nigra (Quoy & Gaimard, 1824)

Chersina Gray, 1831 Chersina angulata (Schweigger, 1812)

*Cylindraspis* Fitzinger, 1835 *Cylindraspis indica* (Schneider, 1783) *Cylindraspis inepta* (Günther, 1873) *Cylindraspis peltastes* (Duméril & Bibron, 1835) *Cylindraspis triserrata* (Günther, 1873) *Cylindraspis vosmaeri* (Fitzinger, 1826)

Geochelone Fitzinger, 1835 Geochelone elegans (Schoepff, 1794) Geochelone platynota (Blyth, 1863) Geochelone sulcata (Miller, 1779)

Gopherus Rafinesque, 1832 Gopherus agassizii (Cooper, 1863) Gopherus berlandieri (Agassiz, 1857) Gopherus flavomarginatus Legler, 1959 Gopherus polyphemus (Daudin, 1801) Table 2. (continued)

Homopus Duméril & Bibron, 1835 Homopus areolatus (Thunberg, 1787 Homopus boulengeri Duerden, 1906 Homopus femoralis Boulenger, 1888 Homopus signatus (Gmelin, 1789)	)
Indotestudo Lindholm, 1929 Indotestudo elongata (Blyth, 1853) Indotestudo forstenii (Schlegel & Mü Indotestudo travancorica (Boulenger,	
Kinixys Bell, 1827 Kinixys belliana (Gray, 1831) Kinixys erosa (Schweigger, 1812) Kinixys homeana Bell, 1827 Kinixys lobatsiana (Power, 1927) Kinixys natalensis Hewitt, 1935 Kinixys spekii Gray, 1863	
Malacochersus Lindholm, 1929 Malacochersus tornieri (Siebenrock,	1903)
Manouria Gray, 1852 Manouria emys (Schlegel & Müller, Manouria impressa (Günther, 1882)	1844)
Psammobates Fitzinger, 1835 Psammobates geometricus (Linnaeus Psammobates oculifer (Kuhl, 1820) Psammobates tentorius (Bell, 1828)	, 1758)
<i>Pyxis</i> Bell, 1827 <i>Pyxis arachnoides</i> Bell, 1827 <i>Pyxis planicauda</i> (Grandidier, 1867)	
Stigmochelys Gray, 1873 Stigmochelys pardalis (Bell, 1828)	
Testudo Linnaeus, 1758 Testudo graeca Linnaeus, 1758 Testudo hermanni Gmelin, 1789 Testudo horsfieldii Gray, 1844 Testudo kleinmanni Lortet, 1883 Testudo marginata Schoepff, 1792	

genus *Testudo*. Considering that several species of *Testudo* are among the most frequently cited of all testudinid species and are of high relevance in nature conservation, the proposed changes to the generic names for some species (e.g., Khozatsky and Młynarski 1966; Chkhikvadze 1983; Gmira 1993a, b, 1995; Lapparent de Broin et al. 2006) are unwarranted for practical reasons in addition to being apparently unjustified scientifically. Moreover, our nomenclatural suggestions for the African as well as the Indian Ocean and Malagasy tortoise genera best reflect both the morphological distinctiveness and the phylogenetic relationships of the species involved.

### Acknowledgements

Thanks go to Otto Kraus (Zoological Institute and Museum, University of Hamburg) for helping to clarify the valid type species of *Chersine* and *Medaestia* and to Anke Müller (Museum of Zoology, Dresden) for lab work. OBE was supported by a Heisenberg Scholarship of the DFG (BI 825/2–1). George Zug and two anonymous reviewers made helpful comments on an earlier version of the manuscript. All Perl scripts mentioned are freely available at www.uni-jena.de/ ~b6biol2/.

### References

- Austin, J.J., Arnold, E.N., Bour, R., 2003. Was there a second adaptive radiation of giant tortoises in the Indian Ocean? Using mitochondrial DNA to investigate speciation and biogeography of *Aldabrachelys*. Mol. Ecol. 12, 1415–1424.
- Bininda-Emonds, O.R.P., 2005. transAlign: using amino acids to facilitate the multiple alignment of protein-coding DNA sequences. BMC Bioinform. 6, 156.
- Boulenger, G.A., 1889. Catalogue of the Chelonians, Rhynchocephalians, and Crocodiles in the British Museum (Natural History). Taylor & Francis, London.
- Bour, R., 1980. Essai sur la taxinomie des Testudinidae actuels (Reptilia, Chelonii). Bull. Mus. Natn. Hist. Nat. Paris 2, 541–546.
- Bour, R., 1982. Contribution à la connaissance des tortues terrestres des Seychelles: définition du genre endémique et description d'une espèce nouvelle probablement originaire des îles granitiques et au bord de l'extinction. CR Acad. Sci. Paris 295, 117–122.
- Chkhikvadze, V.M., 1983. Iskopaemye cherepakhi Kavkaza i Severnogo Prichernomorya. Metsniereba, Tbilisi.
- Chkhikvadze, V.M., 1989. Neogenovye cherepakhi SSSR. Metsniereba, Tbilisi.
- Crumly, C.R., 1985. A hypothesis for the relationships of land tortoise genera (family Testudinidae). Stud. Geol. Salmant., vol. Esp. 1 (Stud. Palaeocheloniol., I, 1984), 115–124.
- Edgar, R.C., 2004. MUSCLE: multiple sequence alignment with high accuracy and high throughput. Nucl. Acids Res. 32, 1792–1797.
- Ernst, C.H., Altenburg, R.G.M., Barbour, R.W., 2000. Turtles of the World. World Biodiversity Database, CD-ROM Series, Windows Version 1.2. Biodiversity Center of ETI, Amsterdam.
- Felsenstein, J., 1981. Confidence limits on phylogenies: an approach using the bootstrap. Evolution 39, 783–791.
- Fitzinger, L., 1826. Neue Classification der Reptilien nach ihren natürlichen Verwandtschaften. Heubner, Vienna.
- Flower, S.S., 1925. Contributions to our knowledge of the duration of life in vertebrate animals. III. Reptiles. Proc. Zool. Soc. London 1925, 911–981.
- Flower, S.S., 1926. Species of land tortoises of the genus *Testudo* found in the countries bordering the Mediterranean Sea. Copeia 1926, 133.

- Frazier, J., 2006a. Book review Giant Tortoises of the Indian Ocean. The Genus *Dipsochelys* Inhabiting the Seychelles Islands and the Extinct Giants of Madagascar and the Mascarenes, by Justin Gerlach, 2004. Herpetol. Rev. 37, 368–373.
- Frazier, J., 2006b. A neotype for the Aldabra tortoise, *Testudo gigantea* Schweigger, 1812. Herpetol. Rev. 37, 275–280.
- Fritz, U., Cheylan, M., 2001. Testudo Linnaeus, 1758 Eigentliche Landschildkröten. In: Fritz, U. (Ed.), Handbuch der Reptilien und Amphibien Europas. Schildkröten I. AULA-Verlag, Wiesbaden/Wiebelsheim, pp. 113–124.
- Fritz, U., Široký, P., Kami, H., Wink, M., 2005. Environmentally caused dwarfism or a valid species – Is *Testudo weissingeri* Bour, 1996 a distinct evolutionary lineage? New evidence from mitochondrial and nuclear genomic markers. Mol. Phylogenet. Evol. 37, 389–401.
- Fritz, U., Auer, M., Bertolero, A., Cheylan, M., Fattizzo, T., Hundsdörfer, A.K., Martín Sampayo, M., Pretus, J.L., Široký, P., Wink, M., 2006. A rangewide phylogeography of Hermann's tortoise, *Testudo hermanni* (Reptilia: Testudines: Testudinidae): implications for taxonomy. Zool. Scr. 35, 531–543.
- Fritz, U., Hundsdörfer, A.K., Široký, P., Auer, M., Kami, H., Lehmann, J., Mazanaeva, L.F., Türkozan, O., Wink, M., 2007. Phenotypic plasticity leads to incongruence between morphology-based taxonomy and genetic differentiation in western Palaearctic tortoises (*Testudo graeca* complex; Testudines, Testudinidae). Amphibia–Reptilia 28, 97–121.
- Gerlach, J., 2001. Tortoise phylogeny and the 'Geochelone' problem. Phelsuma 9 (Suppl. A), 1–24.
- Gerlach, J., 2004. Giant Tortoises of the Indian Ocean. The Genus *Dipsochelys* Inhabiting the Seychelles Islands and the Extinct Giants of Madagascar and the Mascarenes. Chimaira, Frankfurt am Main.
- Gerlach, J., Canning, L., 1998. Taxonomy of Indian Ocean giant tortoises (*Dipsochelys*). Chelon. Conserv. Biol. 3, 3–19.
- Gmira, S., 1993a. Une nouvelle espèce de tortue Testudininei (*Testudo kenitrensis* n. sp.) de l'Inter Amirien-Tensiftien de Kénitra (Maroc). CR Acad. Sci. Paris 316, 701–707.
- Gmira, S., 1993b. Nouvelles données sur les espèces actuelles de *Testudo*. Bull. Soc. Herpétol. Fr. 65/66, 49–56.
- Gmira, S., 1995. Étude des cheloniens fossiles du Maroc. Cahiers de Paléontologie, CNRS Éditions, Paris.
- Gray, J.E., 1844. Catalogue of the Tortoises, Crocodiles, and Amphisbaenians in the Collection of the British Museum. British Museum, London.
- Gray, J.E., 1870. Supplement to the Catalogue of Shield Reptiles in the Collection of the British Museum. Part 1, Testudinata (Tortoises). Taylor & Francis, London.
- Guindon, S., Gascuel, O., 2003. A simple, fast, and accurate algorithm to estimate large phylogenies by maximum likelihood. Syst. Biol. 52, 696–704.
- Hermann, J., 1804. Observationes Zoologicae. Koenig, Strasbourg and Paris.
- ICZN (International Commission on Zoological Nomenclature), 1999. International Code of Zoological Nomenclature, Fourth Edition. International Trust for Zoological Nomenclature, London.

- Khozatsky, L.I., Młynarski, M., 1966. *Agrionemys* nouveau genre de tortues terrestres (Testudinidae). Bull. Acad. Polon. Sci. 14, 123–125.
- Lapparent de Broin, F.de., Bour, R., Parham, J.F., Perälä, J., 2006. Eurotestudo, a new genus for the species Testudo hermanni Gmelin, 1789. CR Palevol. 5, 803–811.
- Le, M., Raxworthy, C.J., McCord, W.P., Mertz, L., 2006. A molecular phylogeny of tortoises (Testudines: Testudinidae) based on mitochondrial and nuclear genes. Mol. Phylogenet. Evol. 40, 517–531.
- Lindholm, W.A., 1929. Revidiertes Verzeichnis der Gattungen der rezenten Schildkröten nebst Notizen zur Nomenklatur einiger Arten. Zool. Anz. 81, 275–295.
- Linnaeus, C., 1758. Systema Naturae, 10th ed. Salvius, Stockholm.
- Lortet, L., 1887. Observations sur les tortues terrestres et paludines du Bassin du Méditerranée. Arch. Mus. Hist. Nat. Lyon 4, 1–26 (pls. I–VIII).
- Loveridge, A., Williams, E.E., 1957. Revision of the African tortoises and turtles of the suborder Cryptodira. Bull. Mus. Comp. Zool. 115, 163–557.
- Merrem, B., 1820. Tentamen Systematis Amphibiorum. Krieger, Marburg.
- Mertens, R., 1949. *Medaestia* Wussow, 1916, a synonym of *Testudo* Linnaeus, 1758. Copeia 1949, 232.
- Mertens, R., Wermuth, H., 1955. Die rezenten Schildkröten, Krokodile und Brückenechsen. Eine kritische Liste der heute lebenden Arten und Rassen. Zool. Jahrb. Syst. 83, 323–440.
- Nylander, J.A.A., 2004. MrAIC.pl. Program Distributed by the Author. Evolutionary Biology Centre, Uppsala University, Uppsala.
- Obst, F.J., 1985. Die Welt der Schildkröten. Edition Leipzig, Leipzig.
- Palkovacs, E.P., Marschner, M., Ciofi, C., Gerlach, J., Caccone, A., 2003. Are the native giant tortoises from the Seychelles really extinct? A genetic perspective based on mtDNA and microsatellite data. Mol. Ecol. 12, 1403–1413.
- Parham, J.F., Macey, J.R., Papenfuss, T.J., Feldman, C.R., Türkozan, O., Polymeni, R., Boore, J., 2006. The phylogeny of Mediterranean tortoises and their close relatives based on complete mitochondrial genome sequences from museum specimens. Mol. Phylogenet. Evol. 38, 50–64.
- Ronquist, F., Huelsenbeck, J.P., 2003. MrBayes 3: Bayesian phylogenetic inference under mixed models. Bioinformatics 19, 1572–1574.

- Sanderson, M.J., Donoghue, M.J., Piel, W., Eriksson, T., 1994. TreeBASE: a prototype database of phylogenetic analyses and an interactive tool for browsing the phylogeny of life. Am. J. Bot. 81, 183.
- Sanderson, M.J., Purvis, A., Henze, C., 1998. Phylogenetic supertrees: assembling the trees of life. Trends Ecol. Evol. 13, 105–109.
- Schoepff, J.D., 1792–1801. Historia Testudinum Iconibus Illustrata. Fasciculus I. Palm, Erlangen.
- Schreiber, E., 1875. Herpetologia europaea. Vieweg und Sohn, Braunschweig.
- Siebenrock, F., 1909. Synopsis der rezenten Schildkröten, mit Berücksichtigung der in historischer Zeit ausgestorbenen Arten. Zool. Jahrb. Syst., Suppl. 10, 427–618.
- Siebenrock, F., 1913. Schildkröten aus Syrien und Mesopotamien. Ann. Naturhist. Mus. Wien 27, 171–225 (pls. 10–12).
- Široký, P., Fritz, U., 2007. Is *Testudo werneri* a distinct species? Biologia 62, 228–231.
- Stamatakis, A., 2006. RAxML-VI-HPC: maximum likelihoodbased phylogenetic analyses with thousands of taxa and mixed models. Bioinformatics 22, 2688–2690.
- Strauch, A., 1862. Chelonologische Studien, mit besonderer Beziehung auf die Schildkrötensammlung der Kaiserlichen Akademie der Wissenschaften zu St. Petersburg. Mém. Acad. Imp. Sci. St. Pétersbourg, Sér. 7 (5), 1–196.
- Swofford, D.L., 2002. PAUP\*. Phylogenetic Analysis Using Parsimony (\*and other methods). Version 4. Sinauer Associates, Sunderland, MA.
- Thompson, J.D., Higgins, D.G., Gibson, T.J., 1994. CLUS-TAL W: improving the sensitivity of progressive multiple sequence alignment through sequence weighting, positionspecific gap penalties and weight matrix choice. Nucl. Acids Res. 22, 4673–4680.
- van der Kuyl, A.C., Ballasina, D.L.P., Dekker, J.T., Maas, H., Willemsen, R.E., Goudsmit, J., 2002. Phylogenetic relationships among the species of the genus *Testudo* (Testudines: Testudinidae) inferred from mitochondrial 12S rRNA gene sequences. Mol. Phylogenet. Evol. 22, 174–183.
- Wermuth, H., Mertens, R., 1977. Liste der rezenten Amphibien und Reptilien. Testudines, Crocodylia, Rhynchocephalia. Das Tierreich, Lfg. 100. Walter de Gruyter, Berlin.
- Williams, E.E., 1952. A new fossil tortoise from Mona Island, West Indies, and a tentative arrangement of the tortoises of the world. Bull. Am. Mus. Nat. Hist. 99, 541–560.